starting material, and no dehydrated compound XIX. No other substance could be detected.

Acknowledgment.-The authors extend their gratitude to Dr. E. Schlittler for his interest in this project. We also wish to thank the members of our Microanalytical and Spectral Sections for their coöperation, and Dr. A. J. Plummer and Dr. L. Witkin for the biological data.

An Empirical Relationship between Anthelmintic Activity and Chemical Structure

M. HARFENIST

Burroughs Wellcome & Co. (U.S.A.) Inc., The Wellcome Research Laboratories, Tuckahoe, New York

Received January 30, 1963

The anthelmintic activity against the mouse pinworm Syphacia obvelata is reported for several different types of compound, including N,N-dialkylnaphthamidine salts, some highly substituted dihydropyridines with quaternary salt groupings, and some stilbazole and other quaternary salts. Based on these results it was postulated that an association of a ring moiety with a center which is cationic at physiological pH values might confer anthelmintic properties on molecules. Random selection of four groups of compounds with such structures gave three groups which had active members.

In previous publications^{1,2} we have mentioned that one structural feature found in a high proportion of our compounds with anthelmintic activity against the mouse pinworm Syphacia obvelata was the existence of a center of positive charge near or in a cyclic system. Some of the compounds tested, which were not previously reported, and the results which led to this empirical observation are given below. This is followed by the results of arbitrary selection of some compounds fitting the same criterion of structure, which previously had been prepared for other purposes, and a description of their activity against S. obvelata in the mouse.

Methods

The compounds were prepared by methods reported in the literature unless otherwise annotated. All alkyl groups are normal unless stated otherwise. Those compounds tested initially were selected as representative substances with a high numerical ratio of oral to intraperitoneal LD₅₀ in the mouse as determined by Mr. R. V. Fanelli of these Laboratories. Testing for pinworm activity was done essentially as described in a previous publication³ using mice infected by exposure to infected "source mice" for 8 days, and dosed by gavage once a day for 2 days thereafter, unless otherwise stated. Results are reported as per cent clearance of worms by autopsy in comparison to the worm count in simultaneously infected but untreated "control" mice. Each result and each "control" result are averages of 3 mice.

Experimental Data

Anthelmintic activities are given in Table I for representative examples of the 2 types of compounds, 4-methoxynaphthamidines⁴ and quaternary salts of highly substituted 4-(aminophenyl)-1,4-dihydropyridines,⁵ of which several members were found to be reasonably

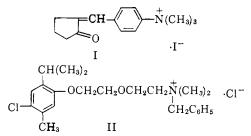
 M. Harfenist, J. Am. Chem. Soc., 79, 2211 (1957).
H. W. Brown, K. L. Hussey, K. F. Chan, M. Harfenist, R. V. Fanelli, and E. Magnien, Toxicol. Appl. Pharmacol., 1, 350 (1959).

(3) (a) K. F. Chan, Am. J. Hygiene, 56, 22 (1952); (b) M. Harfenist, R. V. Fanelli, R. Baltzly, H. W. Brown, K. L. Hussey, and K. F. Chan, J. Pharmacol. Exptl. Therap., 121, 347 (1957). Unless otherwise stated the tests reported here were done by Drs. Brown, Hussey, and Chan.

(4) Prepared originally by Mr. E. Lorz as potential local anesthetics. See E. Lorz and R. Baltzly, J. Am. Chem. Soc., 70, 1904 (1948). These are shown in their symmetrical protonated form, as is reasonable in view of the pKa values reported by E. Lorz and R. Baltzly, ibid., 71, 3992 (1949), for related compounds.

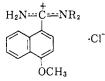
(5) Prepared originally as potential curareform substances by Dr. A. P. Pbillips. See A. P. Phillips, *ibid.*, **71**, 4003 (1949).

active against S. obvelata in the mouse, under our test conditions. In addition to these, a few miscellaneous quaternary salts either of substituted anilines (e.g., I)or benzylamines (e.g., II) had appreciable activity.



A number of other mono- and bis-quaternary salts were prepared or purchased. Those with purely aliphatic substituents were inactive or had only slight activity at a readily attainable dosage. One alicyclic candidate, methyldodecylpiperidinium bromide, had slight activity. As had been reported previously, however, various quaternary piperazinium salts had substantial activity.1-3

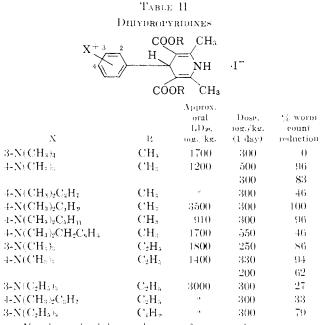
TABLE I NAPHTHAMIDINES ACTIVE AGAINST Syphacia obvelata



R	Approx. oral LD50	Dose, ing./kg./day	% worm count reduction
i-C ₅ H ₁₁	170	50	51
C ₆ H ₁₃	240	80	93
C_7H_{15}	2000	200	98
C_8H_1 ;	3000	200	95

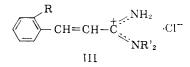
A small group of cinnamamidine salts⁶ (III) were found to contain one member, 2-chloro-N,N-dibutylcinnamanidine, R = Cl, $R' = C_4H_9$, which cleared an

(6) M. Harfenist and A. P. Phillips, ibid., 80, 6261 (1958).



" Not determined due to shortage of compound.

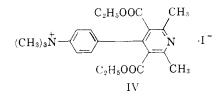
average of 90% of the worms when given to mice at 200 mg. /kg. per day for 3 days.⁷



However, the analogous 2-methyl-N,N-dibutylcinnamamidine, $R = CH_3$, $R' = C_4H_9$, and also N,N-dihexylcinnamamidine, $\mathbf{R} = \mathbf{H}, \mathbf{R}' = C_6 \mathbf{H}_{13}$, were essentially inactive against S. obvelata.

Amidines found to be inactive, or only slightly active. or toxic to the host included those with a variety of other aromatic ring systems holding N₁N-dibutylamidine groups, or holding a few other amidine groups of comparable effective size.

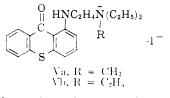
Inactive, slightly active, or toxic compounds related to those in Table II which were tested included the tertiary (dimethyl) amiues corresponding to certain of these quaternary salts, *i.e.*, dihydropyridines resembling the prototype heading Table II, but with $X^{\pm} = N (CH_3)_2$. One true pyridine (1V), corresponding to one of the dihydropyridines (Table 11, line 8) with a high apparent therapeutic index, had moderate activity (76% clearance) at 350 mg kg, which is approximately one-third of its oral LD₅₀ in the mouse.



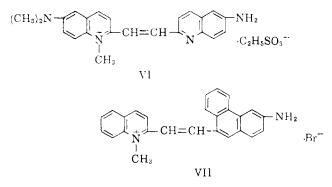
It seemed desirable on the basis of these results and the known activity of gentian violet and of piperazine, to study other compounds with a cyclic structure associated with a quaternary grouping. A small random group of such compounds was obtained through

17) These results were determined by Dr. R. B. Burrows of these Labora-Locies.

the cooperation of Dr. W. Mark Duffin of the Wellcome Research Laboratories at Beckenham, England. The few such compounds available in the required amounts were selected arbitrarily from files listing compounds made for other purposes at The Wellcome Research Laboratories in England. Among them were representatives of three types of quaternary salts and one tertiary aminopyrrocoline which we quaternized with several alkyl halides.⁸ It is of interest that of these four groups, three had members with substantial activity against S. obrelata in the monse. Thus hemthose methiodide^a (Va) given at 800 mg. kg. for 2 days cleared worms from the infected mice completely, while the corresponding ethiodide^a (Vb) cleared 96 $^{cc}_{\ell}$ of the parasites at the same rather high dosage.



Analogously, each of the two rather complex stilbazole quaternary salts VI and VII¹⁰ had appreciable activity in the test, VI clearing all of the worms at a rather high dosage (about 1500 mg/kg.) and VII removing 65% of the worms at 2600 mg. kg. The dosage in each case was less than \pm_3 of the LD₅₀ but was the most that could conveniently be given.



Examples of the aminoalkylpyrrocoline quaternary salts^{*} which were found to be active against S. obrelata are tabulated in Table III. These were given to naturally infected mice for only a single day because of a revision in the testing procedure. Compounds in which R was CH_3 , C_2H_5 , or C_3H_4 , and A simultaneously was CH_a, were essentially inactive.

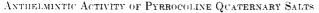
Discussion

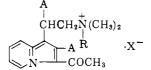
The results reported here were responsible for a generalization that one type of structure associated with anthelmintic activity would have a group bearing a positive charge (at physiological pH values) associated with a cyclic molety. As has been shown, this empirical correlation was used in a successful attempt to select compounds on grounds only of chemical structure, which were found to have a far greater proportion of active compounds than would have been anticipated on statistical grounds. Admittedly these

⁽⁸⁾ Syntheses of these and related compounds will be described in a Note be submitted to J. Org. Chem.
(0) Prepared by Dr. T. M. Sharp. See J. Chem. Soc., 2962 (1951).

⁽¹⁰⁾ Prepared by Dc. A. G. Caldwell of The Wellcome Research Labora tories. England.

TABLE III



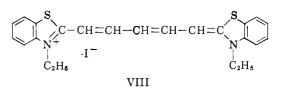


R	Х	A	Approx. oral LD∞, mg./kg.	Dose, mg./kg. (1 day)	% worm count reduction
C_4H_8	I	CH_{a}	400	300	77
C_5H_{11}	$\mathbf{B}v$	CH_1	840	300	96
$C_{6}H_{13}$	$\mathbf{B}r$	CH_3	2500	300	83
$CH_2 = CH - CH_2$	$\mathbf{B}r$	Н	а	300	44
$CH_2 = CH - CH_2$	Br	CH_{3}	2000	300	99
CH₂C≡⊂CH	Br	CH_3	41	300	7
CH₂CH₂C≡CH	Tos^b	CH_3	2000	300	91
$CH_{2}C_{6}H_{5}$	Ci	Н	а	300	54
$CH_{2}C_{B}H_{3}$	Cl	CH_3	1500	500	100
				400	79
				300	97
$CH_{2}C_{6}H_{3}Cl_{2}(2,4)$	Cl	CH_3	1700	300	100
				200	45
$CH_2C_6H_4CH_3(4)$	Cl	$\mathrm{CH}_{\mathfrak{d}}$	1600	300	100
				200	47
* *		1 644			

" LD_{3u} not determined. " Tos = p-toluenesulfonate.

compounds were selected from those at hand in a laboratory devoted to making potential drugs, and so some selection is implied by the origin of the group from which the selection was made. However, the compounds selected were not synthesized originally for use against intestinal parasites.

This is not to say that all compounds with these structural features are active anthelmintics. Lack of space precludes our listing most of the compounds which were found in our screening tests to have little or no activity against S. obvelata, which have these structural features. Also, one cannot say that these structural features are necessary for anthelmintic activity. Examples of antibiotics, phenolic compounds, presumed folic acid antagonists, etc., with activity against S. obrelata and against the human pinworm Enterobius vermicularis are well known. Several mechanisms may well be operating even in the case of the positively charged compounds known to have anthelmintic activity. For example 3,3'-diethylthiadicarbocyanine iodide (dithiazanine) (VIII), which formally fits our scheme, is believed to affect respiratory enzyme systems



of nematodesⁱ¹ while piperazine apparently affects the neuromuscular junction at the site of action of acetylcholine in the nematode Ascaris lumbricoides,12 and N-carbethoxy-N'-methyl-N'-tetradecylpiperazinium salts and various bisquaternary salts of piperazine cause a rigid paralysis of the same nematode,¹² analogous to that caused by succinyl choline chloride.13 We may speculate that compounds with a cationic center are likely to have activity at the neuromuscular junction in these nematodes,¹⁴ and that the ring structures may be necessary either to prevent destruction of the compound or to cover a large fixed area on some enzyme onto which the compounds are held by their positive charge. Presumably a quaternary non-cyclic carbon could accomplish both of these objectives as well as a cyclic structure does, but we have not investigated compounds having such groups.

Since useful anthelminitic activity depends on differential effects such as relative non-absorption by the host but absorption by the parasite, action on enzyme systems which differ between host and parasite, or the swamping of the entire parasite by an irritant drug which merely is briefly disturbing to the host, further speculation unsupported by studies of the precise modes of action of our various compounds seems unprofitable.

Acknowledgments.—The author wishes to thank Drs. H. W. Brown, K. F. Chan, and K. L. Hussey of the School of Public Health and Administrative Medicine of Columbia University, and Dr. R. B. Burrows and Mr. R. Fanelli of these Laboratories for permission to use their previously unpublished results, Dr. R. Baltzly of these Laboratories and Dr. S. Norton of the Department of Pharmacology, University of Kansas Medical Center, for their helpful comments and suggestions, and the various chemists who supplied compounds as indicated.

(13) S. Norton and E. J. de Beer, Am. J. Teop. Med. Hyg., 6, 898 (1957).

(14) Compare C. J. Cavallito and A. P. Gray, *Progr. Drug Res.*, 2, 136 (1960), *et seq.*, in which similar ideas as to the nature of the interactions of quaternary salts and animals are presented and extensively documented.

⁽¹¹⁾ E. Bueding and C. Swartzwelder, *Pharmacol. Rev.*, 9, 329, especially 337 (1957), et seq.

⁽¹²⁾ S. Norton, unpublished observations.